CASE STUDY: Fleetbank House

R

AN EARLY MORNING START FOR INSTALLERS

REQUIREMENT: A fully DDA compliant ramp system to overcome a step to an office block.

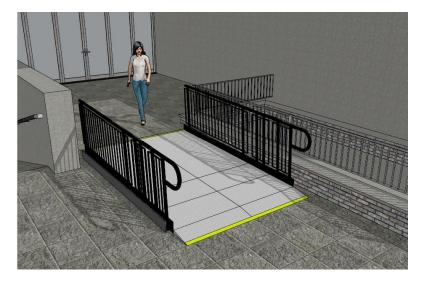
ADDITIONAL INFORMATION: The client requested that preferably installation should take place before opening hours.

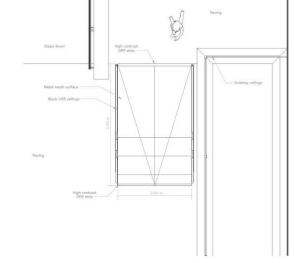
CAD and technical drawings were designed by our specialist CAD designer in-house along with a quotation.

We design the drawings to help customers visualise how a ramp would appear in situ.


Application: Commercial
Location: London
System: Fully Compliant Ramp System
Service Package: Supply & Install

Blood









END RESULT: Our expert team installed a fully compliant Rapid Ramp in the early morning before the office opened.

FEATURES INCLUDED:

- Infill Handrail this product prevents users from climbing or falling through gaps.
- Yellow Tread this is a safety feature designed to help those with impaired vision identify the nose of the ramp.
- Trombone Ends these are added to the ends of a Rapid Ramp to prevent clothes catching.
- Mesh Platform the self-draining mesh allows water to pass through rather than collect on the surface.

THE COMPLETE RAMP PACKAGE: An all-inclusive, stress-free option which we manage in-house.

This package includes a site survey (if applicable), quotation, CAD and technical drawing, supply, and installation.



TEL: 01424 714646 Email: Sales@Rapidramp.co.uk Do you have a requirement for wheelchair ramps?

Contact our sales team